

WS2812-2020

Intelligent control LED integrated light source

Features and Benefits

- The control circuit and the LED share the only power source.
- Control circuit and RGB chip are integrated in a package of 2022 components, to form a complete addressable pixel.
- Built-in signal reshaping circuit, after wave reshaping to the next driver, ensure wave-form distortion not accumulate.
- Built-in electric reset circuit and power lost reset circuit.
- Each pixel of the three primary color can achieve 256 brightness display, completed 16777216 color full color display, and scan frequency is of 2KHz.
- Cascading port transmission signal by single line.
- Any two point the distance not more than 3m transmission signal without any increase circuit.
- When the refresh rate is 30fps, cascade number are not less than 1024 pixels.
- Send data at speeds of 800Kbps.
- The color of the light is highly consistent, cost-effective...

Applications

- Full-color module, Full color soft lights a lamp strip.
- LED decorative lighting, Indoor/outdoor LED video irregular screen.

General description

WS2812-2020 is a intelligent control LED light source that the control circuit and RGB chip are integrated in a package of 2022 components. It internal include intelligent digital port data latch and signal reshaping amplification drive circuit. Also include a precision internal oscillator and a voltage programmable constant current control part, effectively ensuring the pixel point light color height consistent.

The data transfer protocol use single NZR communication mode. After the pixel power-on reset, the DIN port receive data from controller, the first pixel collect initial 24bit data then sent to the internal data latch, the other data which reshaping by the internal signal reshaping amplification circuit sent to the next cascade pixel through the DO port. After transmission for each pixel, the signal to reduce 24bit. pixel adopt auto reshaping transmit technology, making the pixel cascade number is not limited the signal transmission, only depend on the speed of signal transmission.

RESET time> $280\mu s$, it won't cause wrong reset while interruption, it supports the lower frequency and inexpensive MCU.

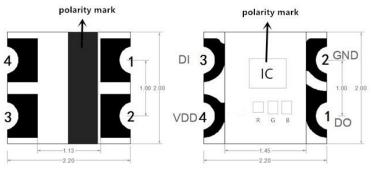
Refresh Frequency updates to **2KHz**, Low Frame Frequency and No Flicker appear in HD Video Camera, it improve excellent display effect.

LED with low driving voltage, environmental protection and energy saving, high brightness, scattering angle is large, good consistency, low power, long life and other advantages. The control chip integrated in LED above becoming more simple circuit, small volume, convenient installation.

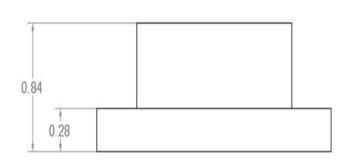


Intelligent control LED integrated light source

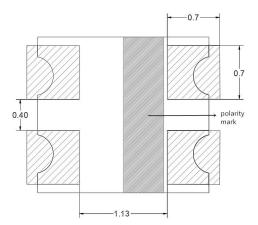
Mechanical Dimensions



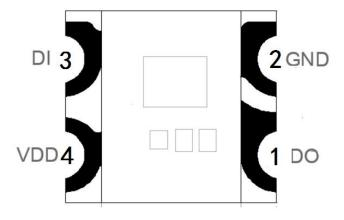
Back View Top View



Side View PCB Solder Pad



PIN Configuration



PIN Function

NO.	Symbol	Function description						
1	DO	Control data signal output						
2	GND	Ground						
3	DI	Control data signal input						
4	VDD	Power supply						

Intelligent control LED integrated light source

Absolute Maximum Ratings

Parameter	Symbol	Ratings	Unit
Power supply voltage	V_{DD}	+3.7~+5.3	V
Logical Input Voltage	V _I	2.7~VDD+0.5	V
Operation junction temperature	Topt	<i>-</i> 25∼+85	°C
Storage temperature range	Tstg	-40~+105	°C

Electrical Characteristics (T_A =-20 \sim +70 $^{\circ}$ C, V_{DD} =4.5 \sim 5.5V, V_{SS} =0V, unless otherwise specified)

Parameter	Symbol	Conditions	Min	Тру	Max	Unit
Input current	$I_{\rm I}$	$V_{I}=V_{DD}/V_{SS}$			±1	μА
Lumat and the section of	$V_{ m IH}$	D _{IN} , SET	$0.7V_{DD}$			V
Input voltage level	V _{IL}	D _{IN,} SET			$0.3~\mathrm{V_{DD}}$	V
Hysteresis voltage	V_{H}	D _{IN} , SET		0.35		V

Switching Characteristics (T_A =-20 \sim +70 $^{\circ}$ C, V_{DD} =4.5 \sim 5.5V, V_{SS} =0V, unless otherwise specified)

Parameter	Symbol	Condition	Min	Тру	Max	Unit
Transmission delay time	t _{PLZ}	CL=15pF, DIN→DOUT, RL=10KΩ			300	ns
Fall time	tTHZ	CL=300pF, OUTR/OUTG/OUTB			120	μs
Input capacity	$C_{\rm I}$				15	pF

LED Characteristics

Parameter	Symbol	Color	Min.	Тур.	Max.	Unit	Test Condition (Working current)	
		RED	140		210			
Luminous intensity	IV	GREEN	500		900	mcd	5mA	
		BLUE	100		300			
		RED	618		625			
Wavelength	λd	GREEN	524		530	Nm	5mA	
		BLUE	470		478			

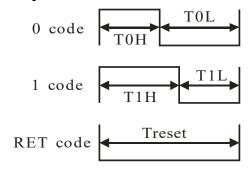


Intelligent control LED integrated light source

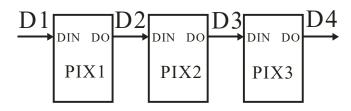
Data Transfer Time

ТОН	0 code, high voltage time	220ns~380ns
T1H	1 code, high voltage time	580ns~1μs
TOL	0 code, low voltage time	580ns~1μs
T1L	1 code, low voltage time	220ns~420ns
RES	Frame unit, low voltage time	>280µs

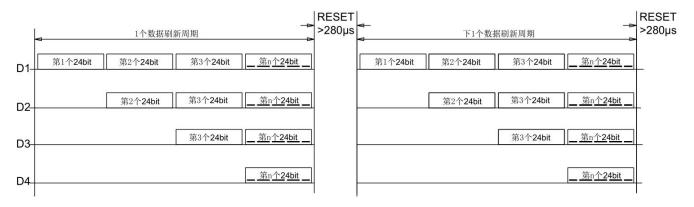
Sequence Chart



Cascade Method



Data Transmission Method



Note: The data of D1 is send by MCU, and D2, D3, D4 through pixel internal reshaping amplification to transmit.

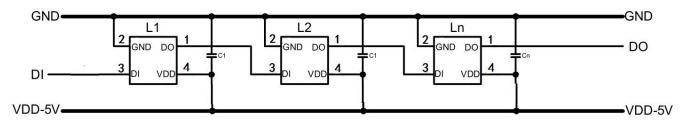
Composition of 24bit Data

07	00	,	~ .	~ ^	~ •	~4	~ ^		- C	,	- ·			1	- n		ì	,	- ·			ì	9
G'/	G6	G5	G4	G3	G2	G1	G0	R7	R6	R5	R4	R3	R2	R1	R0	В7	В6	В5	B4	В3	B2	B1	B0

Note: Data transmit in order of GRB, high bit data at first.

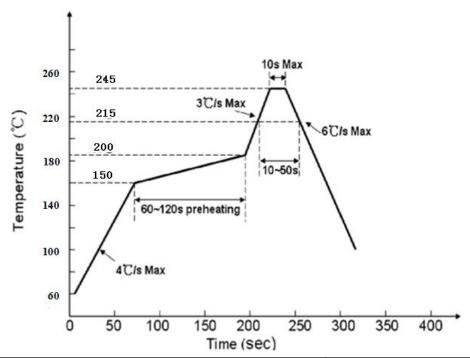


Typical Application Circuit



Remarks: C1 is the filter capacitor for VDD, its value of 100NF.

Leade-free Reflow (SMT Line)



Curve Description	Lead-free Reflow Solder/SMT
The lowest preheat temperature (Tsmin)	150℃
The highest preheat temperature (Tsmax)	200℃
Preheating time (Tsmin to Tsmax) (ts)	60-180 S
Average rate of temperature rise (Tsmax to Tp)	<3°C/S
LIQUID REGION temperature (TL)	217℃
LIQUID REGION Holding Time (tL)	60-150 S
Peak Temperature (Tp)	245 °C
High Temperature Region(Tp=-5°C) Holding Time (tp)	<10 S
Cooling Rate	<6°C/S



WS2812B

Intelligent control LED integrated light source

Room Temperature to Peak Holding Time <6 min

Remarks

- 1. This has to be baked for 48 hours at the baking temperature of 70-75°C before being used.
- 2. Use up with 2 hours after taking out from oven.
- 3. Please replace the unused LEDs into oven.

♦ Reflow instruction

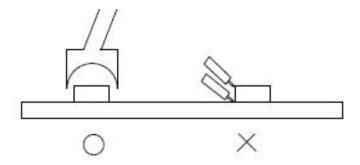
- 1. No more than two times of reflow.
- 2. Do not beat the colloid surface when the material is heated.

♦ Manual Soldering instruction

- 1. Soldering iron's temperature must be under 300°C, and operating time must be less than 3 seconds.
- 2. It should be done only once for the manual soldering.

♦ Repairing instruction

Normally, it can't be repaired after reflow. You need to use double-ended solder iron and make sure that whether it will do damage to the LEDs' characteristics when repairing is inevitable.



♦ Storing and Transporting

1. Scope of application

Front side up, moisture-proof and waterproof, no extrusion, no collision and no vibration.

- 2. Storage and its period
- ① Room temperature sealed storage: $20^{\circ}\text{C} \sim 30^{\circ}\text{C}$, $40\% \sim 60\%$ RH, product is valid for ONE week.
- ② Moisture-proof sealed storage: $20^{\circ}\text{C} \sim 30^{\circ}\text{C}$, $25\% \sim 60\%$ RH, product is valid for TWO weeks.
- 3 Use up with 2 hours after removing from packages.(Environmental conditions for temperature <30°C, relative humidity<60%)

◆ Dehumidification

We would recommend to do dehumidification if they exceed the valid storage period of products or dampened due to other reasons.

Dehumidification Method: 70°C-75°C/24±2 Hours



♦ Electrostatic Protection

LED is an electrostatic sensitive component, although the LED products are with excellent anti-static ability, they will cause a certain damage by any electrostatic discharge. By taking some electrostatic measures to avoid the damages when using the LEDs, such as wearing anti-static gloves and anti-static bracelet, etc..

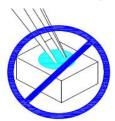
♦ Precautions

① Clip the LED from its side.



2 Neither directly touch the gel surface with the hand or sharp instrument, it may damage its internal circuit.





3 Not to be double stacked, it may damage its internal circuit.

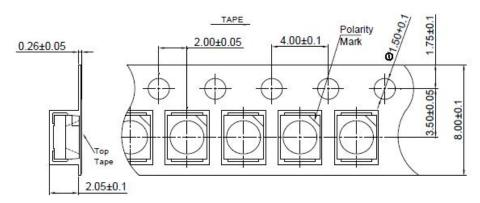


4 Can not be stored in or applied in the acidic sites of PH<7.

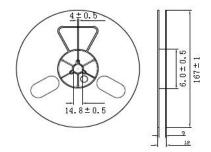




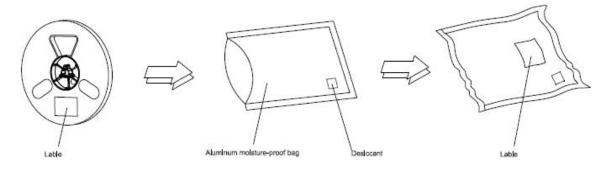
Carrier tape (Unit: mm)



Reel size (Unit: mm)



Moisture-proof bag



Modify Records

Version №	Status Bar	Modify Content Summary	Date	Reviser	Approved
V1.0	N	New	20180104	Shen JinGuo	Yin HuaPing
V1.1	M	Mechanical Dimensions, PIN	20180309	Shen JinGuo	Yin HuaPing
		configuration, Application circuit			

Remarks: Initial version: V1.0; Version number plus "0.1" after each revision;

Status bar: N--New, A--Add, M--Modify, D--Delete.